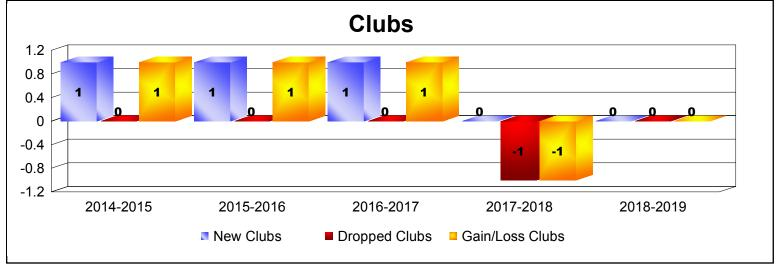
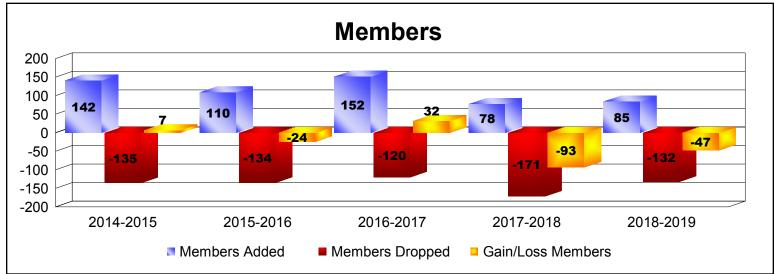
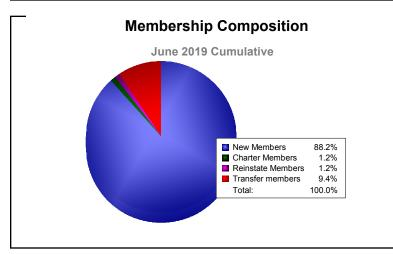
District 107 M

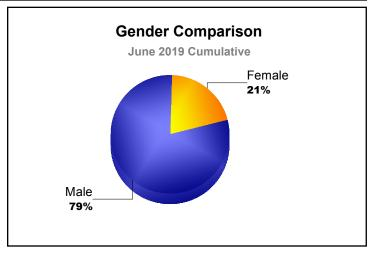
As of June 2019 Cumulative

Year	New Clubs	Dropped Clubs	Gain/ Loss Clubs	New Members	Charter Members	Reinstate Members	Transfer Members	Total Member Added	Total Members Dropped	Gain/ Loss Members
2014-2015	1	0	1	112	25	0	5	142	-135	7
2015-2016	1	0	1	84	21	0	5	110	-134	-24
2016-2017	1	0	1	117	30	1	4	152	-120	32
2017-2018	0	-1	-1	72	0	2	4	78	-171	-93
2018-2019	0	0	0	75	1	1	8	85	-132	-47
Average	1	0	0	92	15	1	5	113	-138	-25









MBR0065 Page 1 of 1 10/3/2019 3:08:09PM